

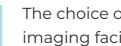
MASTERAD™ URM1100

Motorized Universal Arm System

POWERED BY VOYANCE®

A multipurpose ergonomic imaging solution that satisfies the entire range of radiographic exams. Its fully motorized arm and unique design make it the best choice for busy imaging facilities.





The choice of thousands of imaging facilities across the world.



Improved speed through stability & optimum positioning.



Fully motorized movements controlled by buttons or using a the remote controller



Optional Touchscreen, generator integration & mobile table available upon request

Fully motorized.

Fully motorized to optimize efficiency and minimize errors. Tube Head, Collimator and Detector are always perfectly aligned, which makes exams involving leg or spine stitching simpler and faster.

Arm rotation, SID & Vertical travel are motor driven.

Design & Dynamic

MasterRad[™] URM1100's unique arm design allows for lateral table positioning while guaranteeing precise alignment between the tube and flat panel detector in both straight and angled positions. This precise design and dynamic facilitates patient positioning, which makes the MasterRad[™] URM1100 the right choice for critical situations, allowing for operator convenience, faster workflow and increased patient throughput.



MASTERX[™] SYSTEM

Voyance® Acquisition Software 17" x 17" Tethered **Cs**i Panel

Voyance®

By Medicatech USA®

An industry leading complete software suite that delivers a secure and cost-effective way to acquire, view and share DICOM Images. Voyance® is one of the easiest, most user friendly interfaces. Its modern design & attention to the user experience along with its and features & functions make it a great tool to every user.

Instant installation and auto-configuration Easy, user-friendly Modern user interface Interface consistency across acquisition and viewing platforms Optimum Workflow designed for efficiency ClairVoyance® Image Processing Algorithm Supports a wide range of detectors and generators X-RAY Generator integration (CPI & DRGEM) Auto Stitching and Auto Cropping Side by side comparisons Fully DICOM 3.0 Compatible: MWL, MPPS, and all DICOM ops. Reject Analysis

Putient Name	MertUD.		Start D	ra 🛱 Ted Date 🛱	Default	Cear D M	Y SEARCH +		
Sale Davied Scheduled Accession			() fin dade				Description Last Sending		
Scientified 2002222104 PM Ministered 3040020 (200 PM	200400 T200000		0010100		v v	2 714202210 RM			
Stream: TAXED INF. MI	7948236	No. Add	8022.80	20	v	2 314/2022 (0.04 PM			1000
Science (COCCORTER)		Ang Jones The Canad	61061965	6 1		1 X612022 1014 AM		_	
		kitala kitaja				2 6/6/2022 8:30 PM			C. Corres
Prove: 5040001657.68 Proved 5050001542.08		Meta Longonia Aciem Annota	12121945						
		Carten Aclande	107221102					_	
Shealed SHORE BARAN	7900546	Wetne Krupp	82071300			3 SINCE12 10:51 AM			
Several Station and		Andre Jaco	109190	20 59					
Science VCOCCITERIAN New decision 2010						1 5/0/2023 10:0 AM			
kineties 48000 lots te	7004a 7004a	To Application Here Train	0405100						
Sential AVOID ISBNA Privat AVOID ISBNA		Public	WIShee			2 411/2022 10:21 AM			
Scholader #Y20123-807#	#76x6	Nory Arrists				3 4%/2022 10:00 AM			
Schemid 4000215144	84382	Arranda Arraiga	64691110			1410022238PM		- 21	
Sinessed MOCERNESS	NOTINE INVOL	Maria Longoria Alian Annos	DRIVINES			2 452021210M			
Scheduler (200002) 20204		Common Andiana	993160	21 20		1 452022 105 AM			
See 2000010.00	TR246					1 3/30/2022 314 766			
Vojarca		George Aldered				1 30310002 Hote Add 4 3020302 200 PM		- 61	
Vojarce 🕹 Lenover 📖									× 6
Å							₩₽⊂		3:10 PM Petry Argent 12, 2012
The second			-						
	<					1	F		
		-	-	_	1	-			
	100				-				111
			_						
//.					-		A COMPANY		




MasterX[™] | Tethered

CASSETTE SIZE PREMIUM MULTI-FRAME 17"X 17" DETECTOR

POWERED BY VOYANCE®

User-friendly & ergonomic design Minimum dose, maximum diagnostic accuracy Extraordinary patient throughput & fast workflow



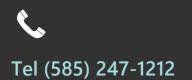




Exclusive Distributor of Medicatech USA Products



TI-BA Enterprises, Inc. 25 Hytec Circle Rochester, NY 14606





www.ti-ba.com



Email info@ti-ba.com