

#### ClearRay 2000 DR

# Integrated with MasterX & Powered by Voyance®

An open table design, easy to install & maintain. Designed, manufactured & supported by vets for vets.





### ClearRay 2000 DR

# Integrated with MasterX & Powered by Voyance®

A feature-rich veterinary X-ray system built to provide the easiest and most efficient animal radiology experience for both the patient and the user. Its elevating 4-way float table top and modern design make it stand out in the market.



Open base, light-weight table with CPI generator and a Canon tube, Linak lift column known for being powerful, smooth and quiet for patients' utmost convenience.

**4-way float table top** with the ability to accommodate patients weights up to 600 pounds.

**Foot controlled,** one foot switch for exposure, one foot switch for electromagnetic brakes and collimator laser light control and a foot pedal for column control.



## Voyance®

An industry leading complete software suite that delivers a secure and cost-effective way to acquire, view and share DICOM Images. Voyance® is one of the easiest, most user friendly interfaces. Its modern design & attention to the user experience along with its features & functions make it a great tool to every user.

Optimum Workflow designed for efficiency ClairVoyance® Image Processing Algorithm Auto Stitching and Auto Cropping Fully DICOM 3.0 Compatible: MWL, MPPS, and all DICOM ops.

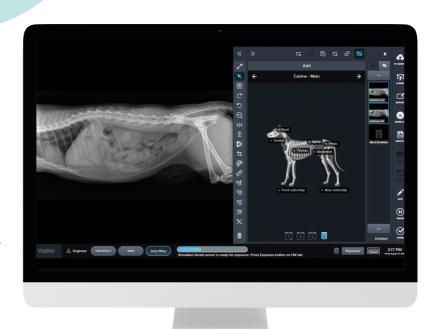
X-RAY Generator integration (CPI & DRGEM)
Multi-Vendor FPD integration





### Voyance® Veterinary Software

including Voyance® PACS to allow multi-room, concurrent viewing & local storage.



**Search patient** by patient name, patient ID, Accession number or date range

**Edit Existing Patient Information** 

Easy to use touchscreen GUI with a one-page design

Supports up to 4 Digital Detectors Including One Digital Dental Sensor.

**Exam-specific algorithms** for all Markets including Veterinary Dental

**Customized functions and various themes** 

**Emergency Mode** Accessible at All Times with Single Click.

**Support Continuous Exposures** and automatically advances to the next view.

Fully DICOM 3.0 Compatible: MWL feature, DICOM Send, DICOM Print, MPPS, etc.

True size for DICOM printing

Resend / Reprint image function

**Send/Print** queue management

Side by Side Image Comparison.

Move and Copy Images between Studies.

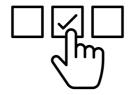
High quality image processing through automatic image optimization

Advanced Toolsets are available for Human and Veterinary Markets

## **Voyance®**

#### One interface for everything.

Voyance® is designed to facilitate the process for every user, that's why we created one interface for acquisition and viewing, providing a smooth & easy experience.



#### Dealer customization package


We can customize anything & everything our dealers may need. From colors & fonts to image acquisition and pretty much any feature. This dynamic and flexible solution can adapt to fit any & every requirement.



#### **Exprimer 17 x 17 Tethered**

Cassette sized wired detector.

Fast Workflow
Attachable Handle & Bracket
Single LAN Cable
Increased Dose Efficiency and Image Quality
Improved Patient Throughput and Fast Workflow
High DQE / MTF Value
TRUVIEW®ART, Advanced Reverse Filtering Technology
User Friendly & Ergonomic Design
Focus Scintillator technology







**Exclusive Distributor of Medicatech USA Products** 



TI-BA Enterprises, Inc. 25 Hytec Circle Rochester, NY 14606



www.ti-ba.com



Tel (585) 247-1212



Email info@ti-ba.com